Phone: + 61 3 9874 1155 info@hydraulicsint.com.au www.hydraulicsint.com.au

MODULAR VALVES - MPC

Pilot Operated Check Valves

Cetop 3

Characteristics:

- Highest performance in NG 6.
- Sandwich plate design.
- Pilot operated check valve.
- For leak free sealing of one or two actuator port.
- Connections to DIN, ISO and CETOP.

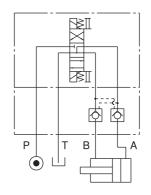


Specification:

Maximum	flow	50 I /mm {13.2 GPM}
Maximum	operating pressure	320 bar {4570 PSI}
0	-1	1: 2 bar {29 PSI}
Spring cra	acking pressure	2: 5 bar {71 PSI}
	Pilot piston	1
Area ratio	Check valve seat	0.37
	Needle valve seat	-
Ambient temperature range		-20°C~+50°C

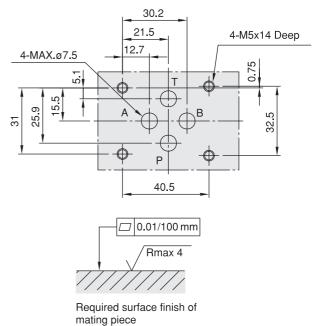
Hydraulic fluid temperature		-20°C~+70°C
Viscosity rar	nge	15~400 mm²/s
Hydraulic oil		ISO VG 32,46,68
Fluid cleanliness		NAS Class 9 MAX.
Mounting pattern		ISO 4401-AB-03-4-A
Weight	Crossline type	1.2 kg

Hydraulic Configuration:



Installation Dimensions:

(Machined valve mounting face with poisition of ports)



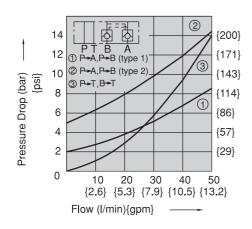
Phone: + 61 3 9874 1155 info@hydraulicsint.com.au www.hydraulicsint.com.au

MODULAR VALVES - MPC
Pilot Operated Check Valve

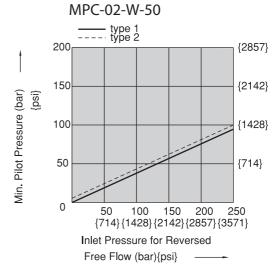
Performance Curves:

Viscosity of Hydraulic Fluid: 32 mm ²/s

Pressure Drop Characteristic MPC-02-W-50

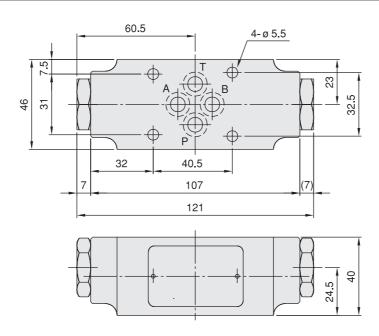


Min. Pilot Pressure Characteristic

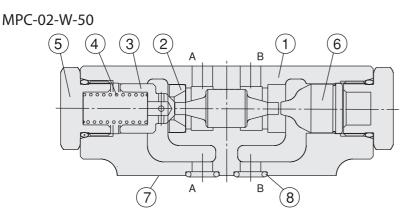


Dimensions:

MPC-02-W-50



Cross Section Drawing:



- 1. Body.
- 2. Seat.
- 3. Poppet.
- 4. Spring.
- 5. Nut.
- 6. Bushing.
- Connections to DIN 24340 from A6; valve fixing screws M5 DIN 912-10.9, tightening torque 8~9 Nm.
- 8. O-ring 1B-P9 for ports A,B,P and T.